


# Original images

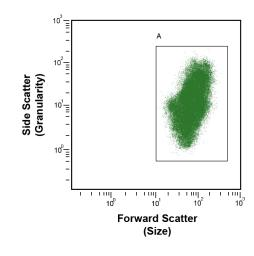
# Sign Scatter (Size)

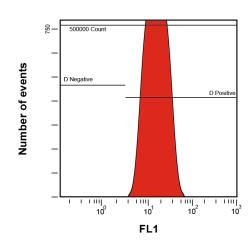


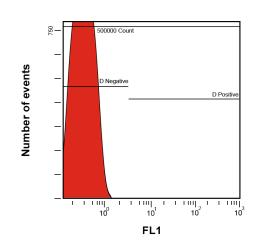


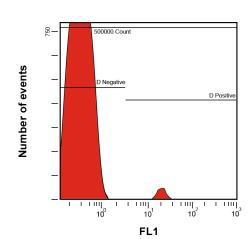


# Redeveloped images

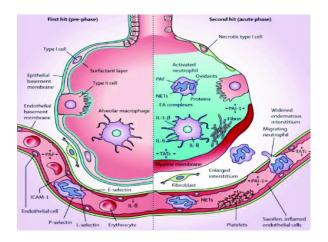




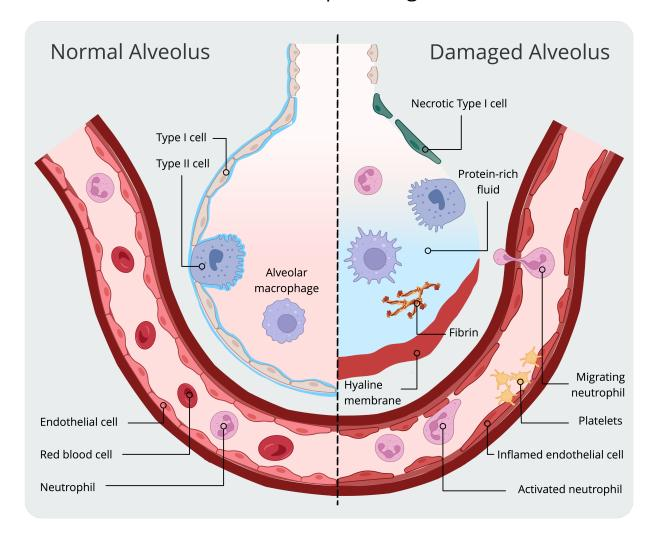




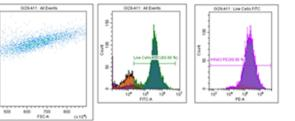
## Original image




## Redeveloped image

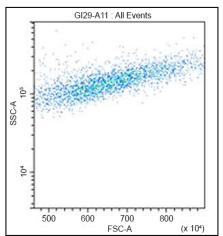


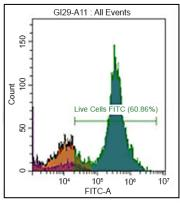
# Original image

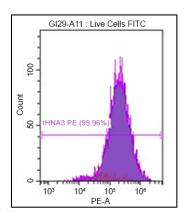


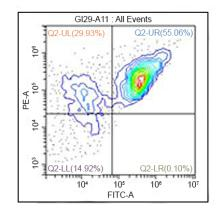


### Redeveloped image









Experiment Name: 19.09.2018rHNA3 Tube Name: GI29-A11

Sample ID: rHNA3a 19.09.2018

Population	Events	Meidan PE-A	% Total
rhna3 pe	5000	197507.7	60.83%
Live Cells FITC	5002	197507.7	60.86%